# ANNUAL REPORT




























#### **OUR MISSION**

Every day, we provide the support, education, and research that will help everyone impacted by Parkinson's disease live life to the fullest.









#### **OUR 2022-2024 STRATEGIC PLAN GOALS:**

- Increase Mission Impact: Expand constituent-centric, evidence based, and impactful programs, services and research that improve the quality of life throughout the disease continuum.
- Cultivate Partnerships and Collaborations: Cultivate partnerships and collaborations to expand and elevate mission delivery to better meet Parkinson community needs.
- **Expand Reach:** Expand reach to under-served, under-studied and under-represented communities to promote health equality and access to care, and provide education and support.

Without your commitment to supporting our mission, the enclosed results would not have been possible.

Thank you for being by our side.



#### **PROGRAMS** & SERVICES

The American Parkinson Disease Association (APDA) empowers the Parkinson's disease (PD) community through information, connection, and support. Across the country, we are the boots on the ground, building local PD communities that lift each other up. We see time and again that people with PD feel more supported and optimistic when they have others in their corner. From support groups and exercise classes to educational seminars and access to PD experts, APDA makes connections to the people and resources that can improve the PD experience.

Please know that it is your partnership that brings this important work to life.

















#### LAUNCHED PARKINSEX

An intimacy guide and kit meant to help people with PD and their partners deepen their connections and improve sexual wellness, which has been linked to overall health and well-being.

### PARKINSEX

Won **three** MM+M Awards

Titanium: Best in Show


**Gold:** Best Use of Customer Experience Marketing

Gold: Best Use of Film or Video

#### RESEARCH

With your help, APDA proudly invests in the most promising clinicians and scientific projects focused on discovering the cause(s) of and finding the cure(s) for PD. We are committed to scientific research and have been a funding partner in many major PD scientific breakthroughs, investing more than \$62 million in research since 1961.







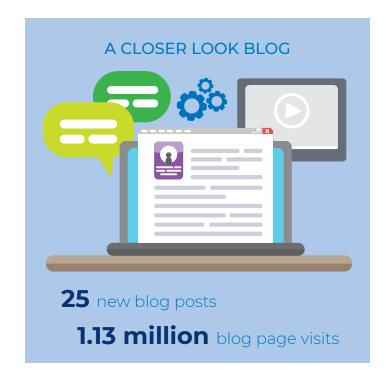
APDA works tirelessly to educate the public about PD as a major heath issue and promote APDA as the leading PD authority and resource.














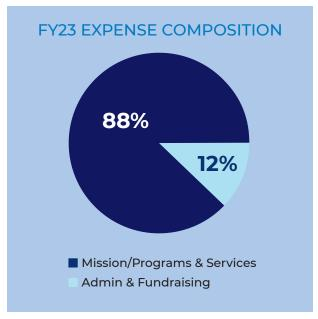


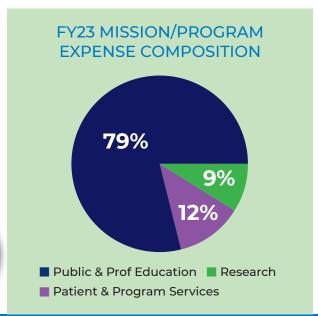


#### 1:31±M=11U=

Our expansion of existing fundraising campaigns and increased income streams resulted in a diverse, sustainable revenue mix that supported APDA's mission delivery.

# OPTIMISM WALKS Walkers across the country joined forces within their local communities to raise awareness and vital funds for the PD community. 17 walks 3,700+ participants We are grateful for the generous support of our National Optimism Walk sponsors:









## AMERICAN PARKINSON DISEASE ASSOCIATION, INC. STATEMENTS OF FINANCIAL POSITION

ASSETS			
	August 31, 2023 2022		
Cash and Equivalents	\$11,690,365	\$9,881,328	
Bequests Receivable	1,106,954	4,830,823	
Investments	3,522,956	3,361,696	
Investments Held for Charitable Gift Annuities	142,163	158,803	
Prepaid Expense and Other Assets	448,858	537,845	
Property and Equip, net	2,296,514	2,375,799	
Beneficial Interest Remainder Trusts	2,277,371	2,161,241	
Beneficial Interest Perpetual Trusts	1,329,951	1,286,671	
Operating Lease Asset	641,434	0	
TOTAL ASSETS	\$23,456,567	\$24,594,206	

LIABILITIES AND NET ASSETS						
	August 31, 2023 2022					
LIABILITES:						
Accounts Payable and Accrued Expenses	\$548,986	\$733,665				
Grants Payable	1,499,750	1,049,535				
Charitable Gift Annuities Payable	119,917	159,680				
Operating Lease Liability	664,109	0				
TOTAL LIABILITIES	2,832,762	1,942,880				
NET ASSETS:						
Without Donor Restrictions	15,970,049	17,718,480				
With Donor Restictions	4,653,758	4,932,846				
TOTAL NET ASSETS	20,623,805	22,651,326				
TOTAL LIABILITIES AND NET ASSETS	\$23,456,567	\$24,594,206				



#### FINANCIALS

# AMERICAN PARKINSON DISEASE ASSOCIATION, INC. STATEMENTS OF ACTIVITIES AND CHANGES IN NET ASSETS

	August 31,					
		2023			2022	
	Without Donor	With Donor		Without Donor	With Donor	
	Restrictions	Restrictions	Total	Restrictions	Restrictions	Total
OPERATING SUPPORT AND REVENUES						
Contributions	\$ 9,888,704	\$ 683,418	\$ 10,572,122	\$ 9,771,168	\$ 721,875	\$10,493,043
Bequests	2,798,598	_	2,798,598	7,918,637	19,812	7,938,449
Special Events	_	_	_	_	_	_
Contributed Services	18,671,875	_	18,671,875	2,670,800	_	2,670,800
Other Revenue	91,354	_	91,354	44,994	78	45,072
	31,450,531	683,418	32,133,949	20,405,599	741,765	21,147,364
NET ASSETS RELEASED FROM RESTRICTIONS	1,121,916	(1,121,916)	_	1,506,900	(1,506,900)	_
TOTAL OPERATING SUPPORT AND REVENUES	32,572,447	(438,498)	32,133,949	21,912,499	(765,135)	21,147,364
EXPENSES:						
Program Services:						
Patient and Program Services	3,776,986	_	3,776,986	2,235,337	_	2,235,337
Research	2,782,983	_	2,782,983	2,329,015	_	2,329,015
Public and Professional Education	23,862,294	_	23,862,294	7,148,027	_	7,148,027
TOTAL PROGRAM SERVICES	30,422,263	_	30,422,263	11,712,379	_	11,712,379
Supporting Services:						
Management and General	1,570,642	_	1,570,642	1,242,524	_	1,242,524
Fundraising	2,562,317	_	2,562,317	2,209,833	_	2,209,833
TOTAL SUPPORTING SERVICES	4,132,959	_	4,132,959	3,452,357	_	3,452,357
TOTAL EXPENSES	34,555,222	_	34,555,222	15,164,736	_	15,164,736
CHANGE IN NET ASSETS FROM OPERATIONS	(1,982,775)	(438,498)	(2,421,273)	6,747,763	(765,135)	5,982,628
NON-OPERATING (EXPENSES) REVENUES:						
Investment Return, Net	234,342	_	234,342	(203,299)	1,296	(202,003)
Change in Value of Split Interest and Annuity Agreeme	ents —	159,410	159,410	(45,594)	(755,048)	(800,642)
Employee Retention Credit	_	_	_	64,463	_	64,463
Paycheck Protection Program Loan Forgiveness	_	_	_	617,952	_	617,952
TOTAL NON-OPERATING (EXPENSES) REVENUES	234,342	159,410	393,752	433,522	(753,752)	(320,230)
CHANGE IN NET ASSETS	(1,748,433)	(279,088)	(2,027,521)	7,181,285	(1,518,887)	5,662,398
NET ASSETS, BEGINNING OF YEAR	17,718,480	4,932,846	22,651,326	10,537,195	6,451,733	16,988,928
NET ASSETS, END OF YEAR	\$ 15,970,047	\$ 4,653,758	\$ 20,623,805	\$ 17,718,480	\$ 4,932,846	\$ 22,651,326





There is a new PD diagnosis every six minutes, and APDA is here to support every person impacted. For making our work possible,







